



COMMUNITY SALES MANAGER

Jason McFarlin

CELL: (972) 489-7146

Jasmine

CLASSIC SERIES

WAVERLY ESTATES

209 SADDLETREE DRIVE, JOSEPHINE, TX 75173

HOMES FROM

\$415,990

2,098 SOUARE FEET

4BEDROOMS

2.0
BATHROOMS

3

CAR GARAGE













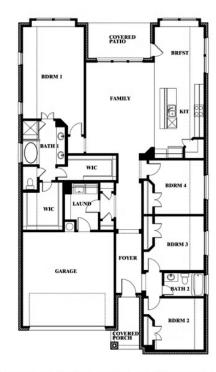


WAVERLY ESTATES

209 SADDLETREE DRIVE, JOSEPHINE, TX 75173







This brochure is for general informational purposes and is to be used as a guide only. Changes may be made during the development process and floorplans, dimensions, fixtures, fittings, finishes and specifications are subject to change without notice. Window placement, balcony configuration, wardrobe sizes and living areas may vary slightly within each plan type. EQUAL HOUSING OPPORTUNITY







JASMINE FLOOR PLAN WITH OPTIONAL STUDY

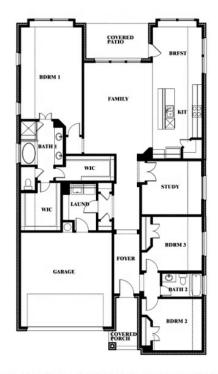


WAVERLY ESTATES

209 SADDLETREE DRIVE, JOSEPHINE, TX 75173



Jasmine Opt. Study at Bed 4



This brochure is for general informational purposes and is to be used as a guide only. Changes may be made during the development process and floorplans, dimensions, fixtures, fittings, finishes and specifications are subject to change without notice. Window placement, balcony configuration, wardrobe sizes and living areas may vary slightly within each plan type. EQUAL HOUSING OPPORTUNITY



COMMUNITY SALES MANAGER

Jason McFarlin

CELL: (972) 489-7146

Jasmine

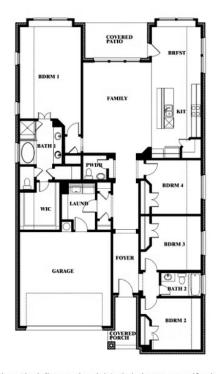
JASMINE FLOOR PLAN WITH OPTIONAL POWDER



209 SADDLETREE DRIVE, JOSEPHINE, TX 75173



Jasmine Opt. Powder at Closet



This brochure is for general informational purposes and is to be used as a guide only. Changes may be made during the development process and floorplans, dimensions, fixtures, fittings, finishes and specifications are subject to change without notice. Window placement, balcony configuration, wardrobe sizes and living areas may vary slightly within each plan type. EQUAL HOUSING OPPORTUNITY







JASMINE FLOOR PLAN WITH OPTIONAL TECH CENTER

WAVERLY ESTATES

209 SADDLETREE DRIVE, JOSEPHINE, TX 75173









JASMINE FLOOR PLAN WITH OPTIONAL BATH 3

WAVERLY ESTATES

209 SADDLETREE DRIVE, JOSEPHINE, TX 75173