



COMMUNITY SALES MANAGER

Jason McFarlin

CELL: (972) 489-7146

Carolina IV

CLASSIC SERIES

WAVERLY ESTATES

209 SADDLETREE DRIVE, JOSEPHINE, TX 75173

HOMES FROM

\$497,990

3,280 SOUARE FEET

4BEDROOMS

3.0
BATHROOMS

3

CAR GARAGE















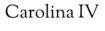


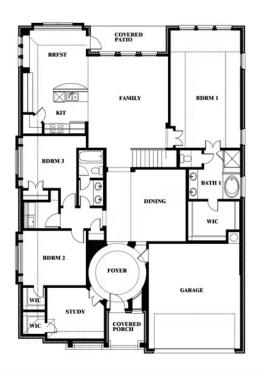
Carolina IV

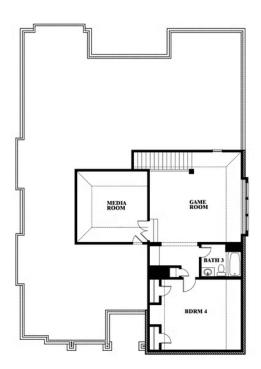
WAVERLY ESTATES

209 SADDLETREE DRIVE, JOSEPHINE, TX 75173









This brochure is for general informational purposes and is to be used as a guide only. Changes may be made during the development process and floorplans, dimensions, fixtures, fittings, finishes and specifications are subject to change without notice. Window placement, balcony configuration, wardrobe sizes and living areas may vary slightly within each plan type. EQUAL HOUSING OPPORTUNITY